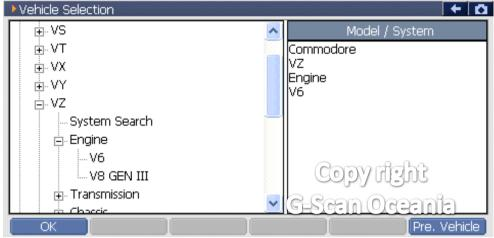
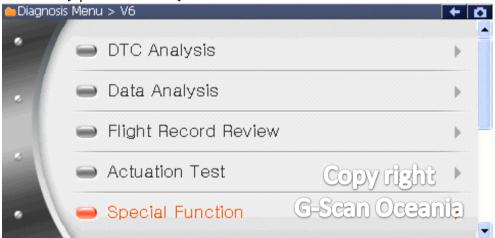
1. Select [Commodore]>[VZ]>[V6]



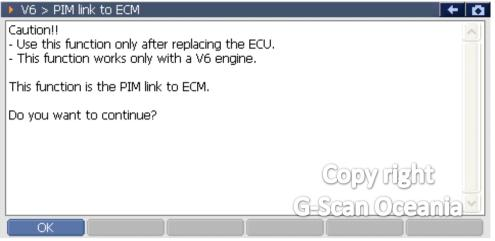
2. Select [Special function]



3. Select [PIM link to ECM]

🛑 Diagnosi	s Menu > V6	•	• 0
•	👄 Fuel trim reset	1	•
	👄 Reset engine oil life	I	•
	 Throttle body relearn 	I	•
	👄 Reset ECM	Copy right	•
•	PIM link to ECM	G-Scan Oceani	•

4. Caution



5. Input the security code.

V6 > PIM link to ECM			+ D
Input security code(4-digit number) :	1	2	з
	4	5	6
	7	8	9
	Cop Coseen	7righi Ocea	Enter
OK Cancel		Ĩ	

** You must input the correct 4 digit security number.

6. In progress.

V6 > PIM link to ECI	4	+ 0
In Progress		
	Copyright G-Scen Ocean	ər
 OKCano		

** If it shows a message regarding a communication failure,

Try turning ignition off -> on, and then recommunicating with the engine system.

7. Turn ignition off



8. Turn ignition on

V6 > PIM link to ECM	+ 0
Turn ignition ON	
Press [OK] to next.	
	Copy right
	G-Scen Oceania
OK Cancel I	

7. Complete.

- ** Engine will now start again. And any remaining DTC's relating
- to communication with other modules can be erased.